

Surface Fixed Calypso Quatro Post Page 1 of 3



Instrument Components:

> х8 M6x20 Security Screw

x2 M6 Saddle Strap

0 x4 M6 Square Nut



Beater Holder

Metric Conversion: 1510mm/59" 1.5m/59"



Pair Small Red Beaters X1

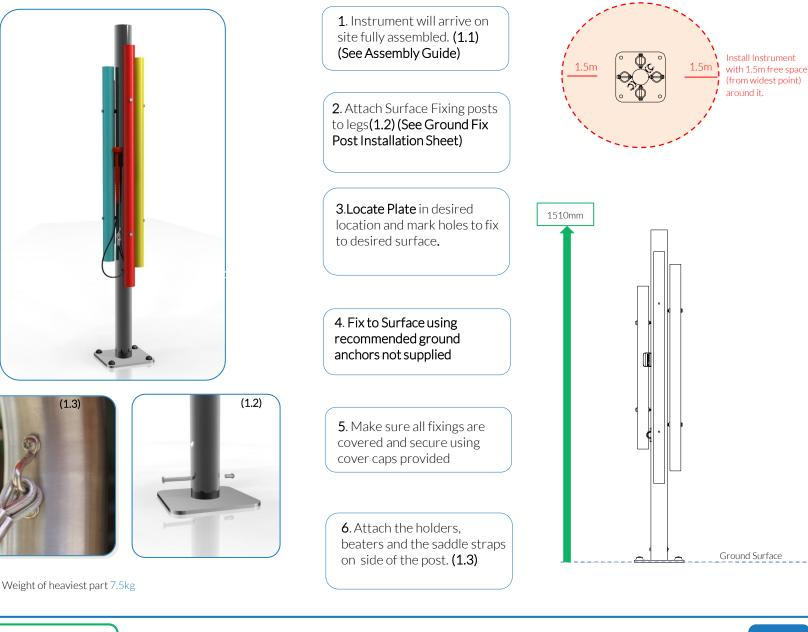
Surface Fix Components:

Installation Instructions



x1 M10x70 Security Screw M10 Barrel Nut

Spares available from percussionplay.com or from your local distributor

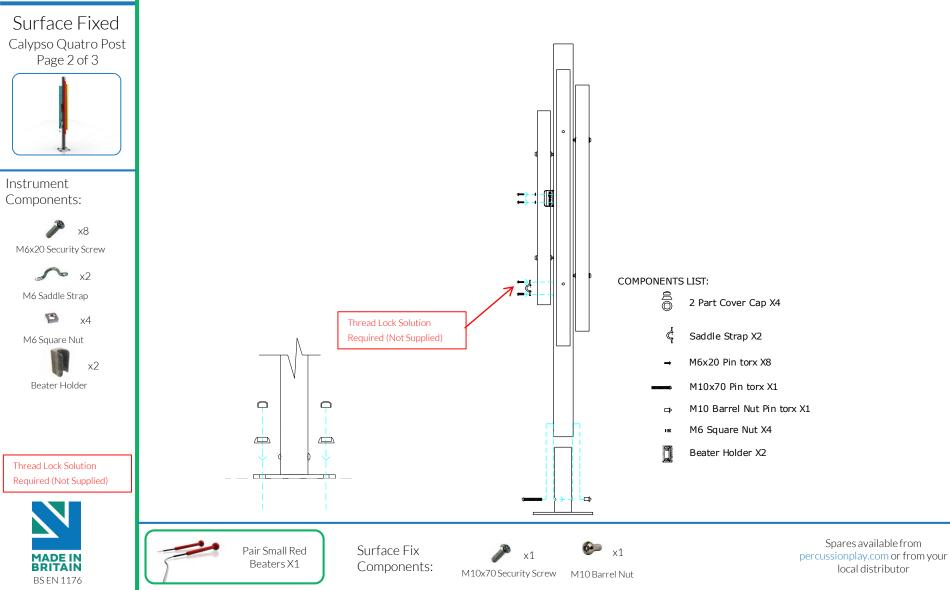




## Assembly Guide PPCALQU









## Ground Fix Post Installation

Surface Fixed Calypso Quatro Post Page 3 of 3



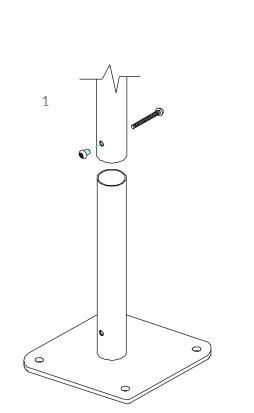
Components:



×1 M10x70 Security Screw

Thread Lock Solution Required (Not Supplied)



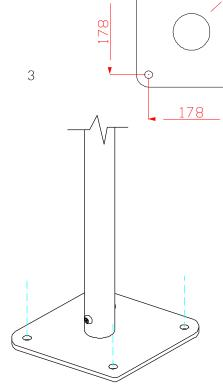


Locate the Surface fix Plate into the leg of the instrument. Fix instrument to Surface fix plate using M10 bolt and Barrel Nut and use **thread locking solution** to prevent fixings working loose.

Thread Lock Solution

ed (Not Supplied)

2



178

÷

16

78

Fix Surface Plate to the ground surface **Ground Anchors Not provided** cover fixings with caps provided