

Ground Fixed Rainbow Chime Post Page 1 of 3



Instrument Components:

M6x20 Security Screw

x2

M6 Saddle Strap

Metric Conversion: 250mm/10" 300mm/12" 350mm/14" 1155mm/45.5" 1.5m/59"



(1.3)

Installation Instructions



Weight of heaviest part 7.5kg



Ground Fix Components:



1. Instrument will arrive on site fully assembled. (1.1) (See Assembly Guide)

holes in base of centre pos.t (1.2) (See Ground Fix Post

3.Excavate 1 hole for the Steel legs 250mm diameter by 350mm deep in desired location upon decision from

making sure it is vertical and level prior to concreting in

5. Once happy with location of the Instrument, **fill** holes using rapid hardening

concrete around legs and

leave to dry according to

manufactures guidelines.

to the saddle strap on each

side of the post. (1.3)

Installation Sheet)

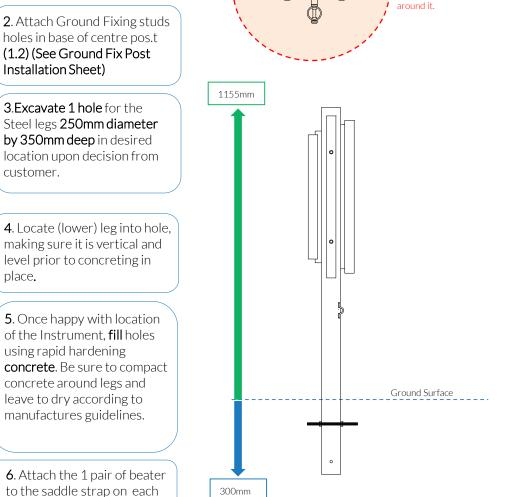
customer.

place.

M10x200 Bolt

M10 Nut

Spares available from percussionplay.com or from your local distributor

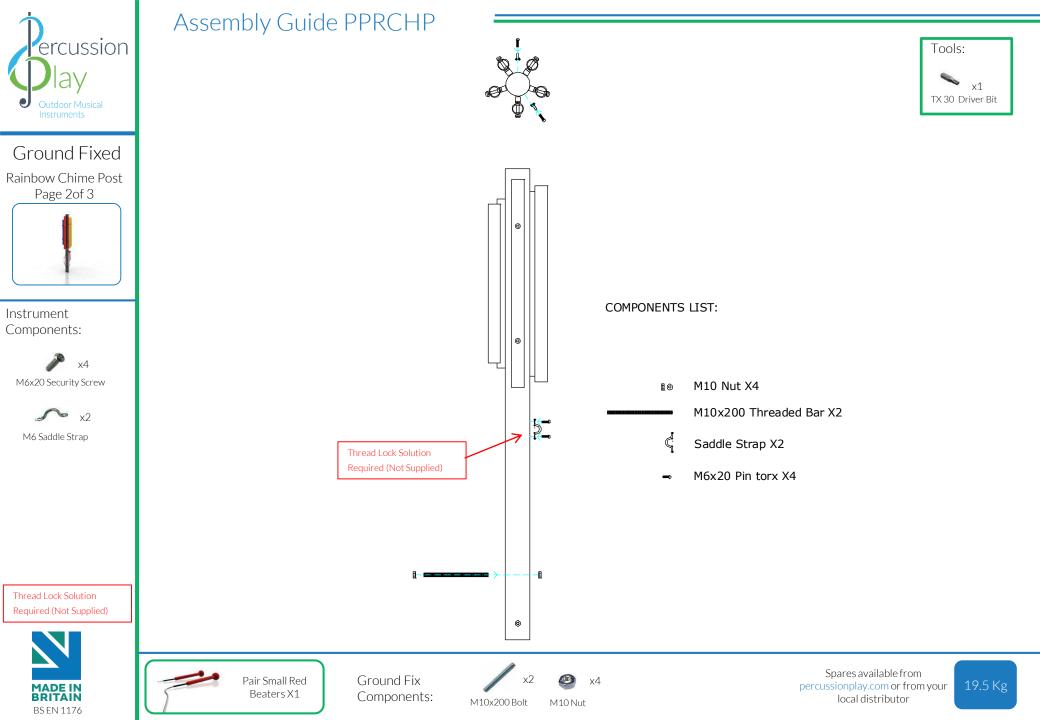


1.5m

Install Instrument

with 1.5m free space (from widest point)

1.5m





Ground Fixed Rainbow Chime Post

Page 3 of 3

Components:

M10x200 Bolt

M10 Nut

Metric Conversion: 50mm/ 2"

250mm/10" 300mm/12"

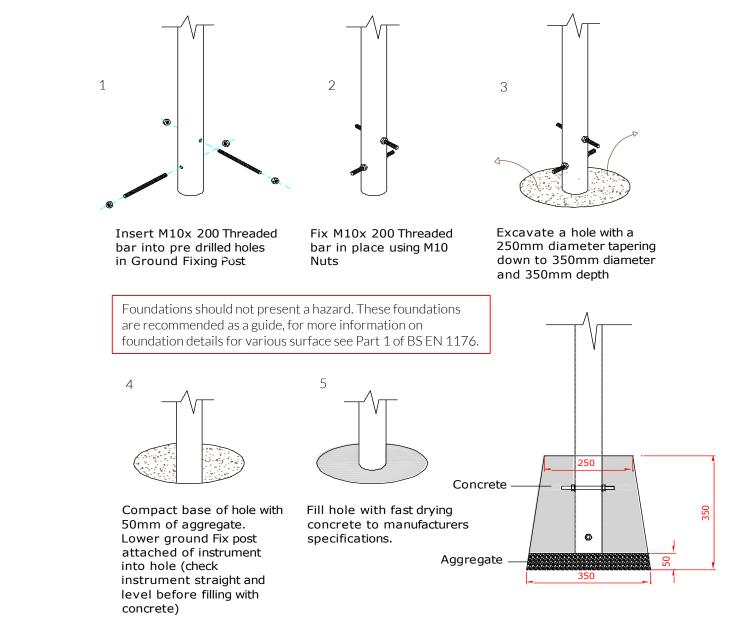
350mm/14"

BRITAIN BSEN 1176

х2

x4

Ground Fix Post Installation



300mm min depth